# Ichigo Hotel (3463)



Ichigo Hotel July 2023 Fiscal Period Corporate Presentation

**September 14, 2023** 


Ichigo Hotel REIT Investment Corporation (3463) Ichigo Investment Advisors Co., Ltd.





# Make The World More Sustainable





#### July 2023 Results

- ✓ July 2023 Highlights
- ✓ July 2023 Earnings Breakdown
- ✓ Hotel Operating Results: Significant YOY Increases in Revenue, RevPAR, Occupancy, ADR
- ✓ Hotel Operating Results: RevPAR Growth in All Regions via ADR Increase
- ✓ Organic Growth: Driving Earnings Growth
- ✓ Sustainability Initiatives
- ✓ Shareholder Program: Shareholder Discount Program
- ✓ Shareholder Program: Ichigo J.League Shareholder Program

#### Sustainability as a Key Management Priority

- ✓ August 2023 Initiatives: Asset Acquisitions via Sponsor Support
- ✓ August 2023 Initiatives: Third-Party Share Allotment
- ✓ August 2023 Initiatives: Significance of Initiatives
- ✓ August 2023 Initiatives: Driving Dividend Growth
- ✓ August 2023 Initiatives: Increased Geographical Diversification & Portfolio Stability
- ✓ August 2023 Initiatives: Ichigo's THE KNOT Hotel Brand

- ✓ Organic Growth: Driving Value via Ichigo's Hotel Branding
- ✓ External Growth: Portfolio Growth Opportunity via Ichigo Sponsor Support

#### **Earnings Forecasts**

- ✓ January 2024/July 2024 Forecast Assumptions
- ✓ January 2024 Forecast
- ✓ July 2024 Forecast
- ✓ July 2024 Dividend

#### Ichigo's Commitment to ESG

- ✓ Ichigo Sustainability Policy
- ✓ Ichigo Climate Positive: CO2 Reduction > Emissions
- ✓ On Track Toward Achieving 2025 RE100 Target
- ✓ Ichigo ESG Environmental
- ✓ Ichigo ESG Social
- ✓ Ichigo ESG Governance

#### **Appendices**

- ✓ Portfolio Details
- ✓ Loan Details & Shareholder Composition
- ✓ Sponsor, Shareholder Alignment



# July 2023 Results



# July 2023 Highlights

	Results	Details	
Net Income	JPY 721M +JPY 360M (+99.7%) YOY	Up on government travel subsidy program, robust inbound demand growth  +JPY 320M (+79.7%) vs. initial forecast (Mar 2023)  -JPY 2M (-0.4%) vs. revised forecast (July 2023)	
RevPAR	JPY 6,948 (16 variable rent hotels) +JPY 2,547 (+57.9%) YOY	• Occupancy: 83.1% (+0.7% vs. 82.4% initial forecast) • ADR: JPY 8,359 (+44.3% vs. JPY 5,791 initial forecast)	
NOI	JPY 1,589M +JPY 536M (+51.0%) YOY	Increase in variable rent on back of hotel demand recovery     +JPY 407M (+34.5%) vs. initial forecast     +JPY 0.9M (+0.1%) vs. revised forecast	
FFO	JPY 4,382 +JPY 1,529 (+53.6%) YOY	• FFO up on NOI increase	
Dividend	JPY 2,831 +JPY 1,413 (+99.6%) YOY	Operating Revenue increase driving Dividend increase     +JPY 1,225 (+79.6%) vs. initial forecast     -JPY 10 (-0.4%) vs. revised forecast	
NAV	JPY 136,875 +JPY 4,608 (+3.5%) vs. previous period	• Total unrealized gains: JPY 3.3B (+JPY 1.3B vs. previous period, +2.4%)	



FFO (Funds from Operations) = (Net Income + Depreciation + Amortization of Expenses Related to REIT Establishment + Amortization of Share Issuance Expenses + Loss on Disposal of Fixed Assets + Accrued Asset Disposal Costs +/- Losses/Gains on Sales +/- Extraordinary Losses/Gains) / Number of Shares Outstanding NAV = BPS + Unrealized Capital Gains per Share

# July 2023 Earnings Breakdown

(JPY million)

	Jul 2022 Actual	Jul 2023 Actual (A)	Initial Forecast (Mar 2023)	vs. Initial Forecast	(Reference) Revised Forecast	Major Variation Factors (vs. Initial Forecast)
			(B)	(A) - (B)	(Jul 2023)	
Operating Revenue	1,248	1,796	1,400	+395	1,796	Increase in variable rent +392 (Nest Osaka Shinsaibashi,
Variable Rent	302	756	385	+371	768	Shibuya, Asagaya, Sapporo Ekimae, Osaka Sakaisuji, Fukuoka Tenjin, Okayama, Kumamoto, Kyoto, Nagano, Sapporo Odori) Decrease in variable rent -21 (Matsuyama, Kurashiki)
Fixed Rent	900	992	972	+19	981	Increase in fixed rent (Valie Hiroshima, Kurashiki)
Other (Gains on Sales, etc.)	45	47	42	+5	47	Increase in Other (Asagaya: Retail rent, renewal fee, and utility income)
Operating Expenses	681	862	744	+118	863	AM fee +128, Administrative expenses -7, Utility expenses +2, Other +1
Repair & Maintenance	38	31	46	-14	33	Unused reserve for repair expenses
Depreciation	364	387	378	+8	387	
Operating Profit	566	933	655	+277	933	
Recurring Profit	362	722	402	+320	725	Interest expenses -27, Borrowing-related expenses -20, Amortization of share issuance expenses +6
Net Income	361	721	401	+320	724	,
Dividend	JPY 1,418	JPY 2,831	JPY 1,576	+JPY 1,255	JPY 2,841	+79.6% vs. previous forecast announced on Mar 2023 -0.4% vs. revised forecast announced on Jul 2023 +99.6% YOY (+JPY 1,413)
FFO	JPY 2,853	JPY 4,382	_	_	_	
NOI	1,052	1,589	1,182	+407	1,588	
Post-Depreciation NOI	687	1,201	803	+398	1,201	
Сарех	199	551	+749	-197	_	Decrease due to renovations not conducted at hotels leased as Covid facilities
Book Value	52,445	54,704	_	_	-	



# Significant YOY Increases in Revenue, RevPAR, Occupancy, ADR

#### Variable Rent Hotels (16 Hotels)

	Feb 1, 2022 - Jul 31, 2022	Feb 1, 2023 - Jul 31, 2023	Change	YOY	Feb 1, 2019 - Jul 31, 2019
Room Revenue (JPY M)	1,936	3,020	+1,084	+56.0%	2,903
Total Revenue (JPY M)	2,018	3,223	+1,205	+59.7%	3,062
RevPAR (JPY)	4,401	6,948	+2,547	+57.9%	7,111
Occupancy	84.9%	83.1%	-1.8%	-2.1%	86.6%
ADR (JPY)	5,183	8,359	+3,176	+61.3%	8,214

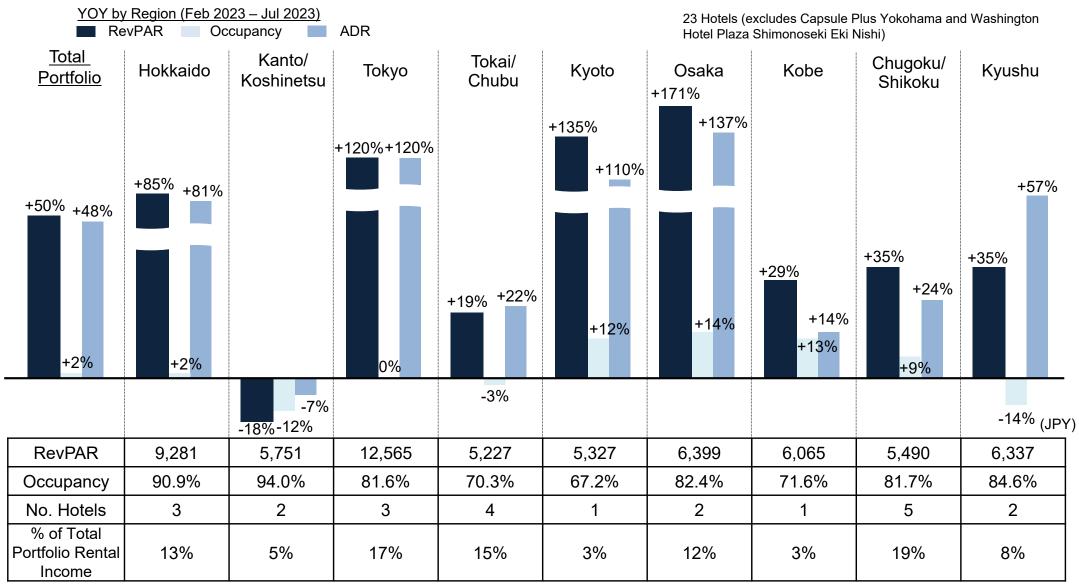
#### Total Portfolio (23 Hotels)

	Feb 1, 2022 - Jul 31, 2022	Feb 1, 2023 - Jul 31, 2023	Change	YOY	Feb 1, 2019 - Jul 31, 2019
Room Revenue (JPY M)	2,820	4,201	+1,381	+49.0%	4,194
Total Revenue (JPY M)	2,919	4,467	+1,548	+53.0%	4,408
RevPAR (JPY)	4,350	6,532	+2,182	+50.2%	6,799
Occupancy	78.8%	80.1%	+1.3%	+1.7%	85.8%
ADR (JPY)	5,523	8,153	+2,630	+47.6%	7,922



Data comparisons for all periods use data of 16 hotels currently owned by Ichigo Hotel except the July 2019 fiscal period, which uses data of 15 hotels excluding Valie Hotel Hiroshima, for which data could not be obtained. Data excludes Capsule Plus Yokohama and Washington Hotel Plaza Shimonoseki Eki Nishi. Operating results before acquisition are based on data provided by previous owner.

# RevPAR Growth in All Regions via ADR Increase





Hotel Wing International Nagoya, Nest Hotel Kumamoto, Valie Hotel Hiroshima, and Hotel Sunshine Utsunomiya were negatively impacted from April 2023 by the end of leasing all rooms to local governments.

# **Driving Earnings Growth (1)**

# Smile Hotel Nagano (Former Comfort Hotel Nagano) Rebranded & Reopened in March 2023

- Changed operator to K.K. Hospitality Operations
- Driving earnings growth via change to variable-rent contract
  - ✓ Conducted renovations as part of rebranding
  - ✓ Capture both business and leisure demand
  - ✓ Combination of market recovery and variable rent resulting in revenue equivalent to last year's earned due to special Zenkoji Temple event
  - ✓ Rental income +80% vs. before rebranding (March July 2023 5-month actual results)
  - ✓ Appraisal Value +1.8% vs. previous period









# Driving Earnings Growth (2)

## The OneFive Garden Kurashiki Reopened in March 2023

- Conducted renovations in anticipation of hotel demand recovery
  - ✓ Aiming for high value-add hotel via enhanced operator services
  - ✓ Ramp up efforts to capture leisure demand driven by Kurahashiki Bikan Historical Quarter, located near the hotel
  - ✓ Adding hotel value & driving demand via addition of smoking area and laundry machines
  - ✓ Post-renovation occupancy 90.0% (+40% YOY), ADR JPY 8,291 (+14% YOY)













# Sustainability Initiatives

## Minimizing Environmental Impact of Ichigo Hotel-Owned Assets

- Completed renewable energy transition at 9 hotels as of July 31, 2023
- Targeting renewable energy transition for all hotels by January 2024
- Renewable energy at transitioned hotels: 4,136,516kWh (Feb 2023 actual)
- CO2 Reduction: 1,824 tons (calculated as 0.441kg CO2 per kWh)

Procurement of Non-Fossil Certificate Tracking to Achieve RE100 Target (TBD)

# **Energy Efficiency Improvements**

 Promoting energy consumption reduction via inspections & installing LED lights and water-saving systems across all hotels

LED Lights %	No. Of Hotels
100%	3
>50%	11
25% - 50%	4
<25%	2
TBC	5
Total	25

Water-Saving Systems	No. Of Hotels
Installed	20
Not Installed	2
TBC	3
Total	25



13

# Shareholder Discount Program

Program Established to Express Gratitude to Ichigo Hotel Shareholders and Accelerate Hotel Industry Growth

#### Special Discount Rates (including hotels not owned by Ichigo Hotel)

#### Minacia Co., Ltd.

#### Hotel Wing International

- ✓ Special rate 12% lower than rates on hotel website
- √ 41 Hotel Wing International Hotels located across Japan, from Hokkaido to Kagoshima







#### K.K. Hospitality Operations

#### ■ Smile Hotels

- ✓ Special rate 10% lower than rates on hotel website
- √ 75 Smile Hotel and Hotel Emisia brand hotels located across Japan, from Hokkaido to Okinawa







#### **Greens Co., Ltd.**

#### ■ Choice Hotels

- ✓ Special rate 10% or 13% lower than rates on hotel website
- √ 73 Comfort Hotel brand hotels located across Japan, from Hokkaido to Okinawa







# Ichigo J.League Shareholder Program

Represents Two Firsts for a Shareholder Program in Japan

- First Japanese company to include not just its own shareholders, but also the shareholders of the REITs and solar power producer that it manages, in its shareholder program (76,000 shareholders total)
- First company to offer shareholders free tickets to <u>every</u> J.League game at <u>every</u>
   J.League club

Ichigo is deepening its partnership with the J.League and working to further Ichigo's mission of promoting local community developments.



Ichigo J.League Shareholder Program Website Landing Page

J.League 30<sup>th</sup> Anniversary Event (May 14, 2023)

Invited shareholders to participate in opening ceremony as flag bearers and watch a special match





© Ichigo Investment Advisors Co., Ltd. Ichigo Hotel REIT Investment Corporation All rights reserved.

# Sustainability as a Key Management Priority



# Asset Acquisitions via Sponsor Support

# Acquired Assets: 5 Hotels/JPY 15B

				1		
Hotel	Comfort Hotel Osaka Shinsaibashi (Ichigo Shinsaibashi Building)	HOTEL THE KNOT YOKOHAMA	Quintessa Hotel Ise Shima	Quintessa Hotel Ogaki	THE KNOT SAPPORO	
				Distribution of Princes of Prince		
Acquisition Date	August 25, 2023					
Acquisition Price (JPY M)	3,700	4,800	610	1,070	4,900	
Appraisal value (JPY M)	3,900	5,610	644	1,150	5,300	
Appraisal NOI Yield	4.7%	5.7%	11.9%	10.0%	5.0%	
Lease Terms	Variable + Fixed					
No. Of Guest Rooms	214	145	150	98	140	
Operator	Greens Co., Ltd.	K.K. Hospitality Operations	Core Global Management Co., Ltd.	Core Global Management Co., Ltd.	OneFive Hotels Inc.	



# Third-Party Share Allotment

Best Approach to Minimize Share Price Impact & Share Dilution & Maximize New Share Proceeds on Behalf of Ichigo Hotel Shareholders

- Issuing shares at previous day's closing price no Ichigo Hotel share price impact
- Issuing shares at no discount (unlike J-REIT public offerings, which almost always require a discount)
- No public offering costs

#### Overview of New Share Issuance

No. Of Shares Being Offered	72,515 shares	
Issue Price	JPY 111,700 per share	
Total Issue Amount	JPY 8,099,925,500	
Offering Method	Third-Party Allotment	
Allottees & Number of Shares	Ichigo Trust 59,087 shares 13,428 shares	



# Significance of Initiatives

# Leveraging Sponsor Support to Drive Growth & Participate in Japan's Accelerating Hotel Market Recovery

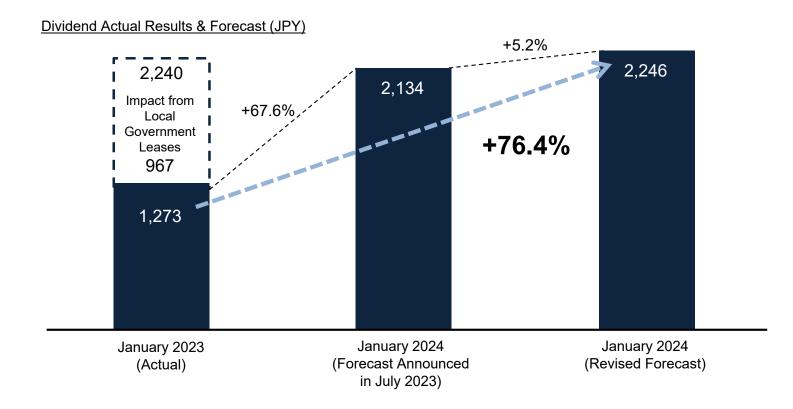
Dividend Growth	<ul> <li>Increasing January 2024 Dividend         Forecast (July 2023) JPY 2,134 → Revised Forecast JPY 2,246 (+5.2%)     </li> </ul>
Increased Portfolio Scale	<ul> <li>Acquiring Assets with NOI upside (5 Assets, JPY 15B)</li> <li>✓ Portfolio scale increasing to 30 hotels, JPY 69.8B AUM (Acquisition price basis)</li> </ul>
Increased Portfolio	Increased Portfolio Stability via Geographic Diversification & Ability to Capture Both Leisure & Business Demand
Stability & Earnings Upside	Acquiring HOTEL THE KNOT YOKOHAMA & THE KNOT SAPPORO     ✓ Ichigo boutique hotels that offer more refined guest services & therefore command higher daily rates
Strong Sponsor Support	Acquiring 5 Hotels Initially Scheduled for Acquisition in March 2023 at Same Acquisition Prices, despite Growth in NOI & Appraisal Value since March



Initiatives collectively refers to the hotel acquisition, third-party share issuance, and loan detailed in "Issuance of New Shares via Third-Party Allotment," "Acquisition of Five Hotel Assets," "New Loan for Acquisition of Hotel Assets," "Earnings Forecast Revision for the January 2024 Fiscal Period" announced on August 16, 2023.

# **Driving Dividend Growth**

- Impact of Acquisition on Jan 2024 Dividend: +JPY 112 (+5.2%)
- Jan 2023 Period Had One-Off Rental Income due to Leases to Local Governments during Covid – Excluding These One-Offs, Jan 2024 Dividend +76.4% YOY
- Expecting Further Growth on Lifting of Chinese Ban on Group Tours





# Increased Geographical Diversification & Portfolio Stability

	As of July 31, 2023	Acquired Hotels	As of August 25, 2023
No. Of Hotels	25	5	30
Acquisition Price	JPY 54.7B	JPY 15.0B	JPY 69.8B
Appraisal Value	JPY 58.0B	JPY 16.6B	JPY 74.6
Total No. Of Rooms	3,989	747	4,736
NOI	JPY 1,589M	JPY 383M (Jan 2024 forecast)	JPY 1,813M (Jan 2024 forecast)
Geographic Diversification	NagoyaKobe Kyushu4.9% 2.7% 6.6% Hokkaido 7.1%  Kanto Koshinetsu 8.0%  Kyoto 8.2% Tokai 13.1%  Chugoku Shikoku 16.3%	Increased Geographical Diversification	NagoyaKobe 3.8% 2.1% Kyushu 5.2%  Hokkaido 12.5% Kanto Koshinetsu 13.3% Kyoto 6.4%  Tokai 12.8% 12.8%



Note: Geographical Diversification is on an acquisition price basis

# Ichigo's THE KNOT Hotel Brand (1)

# Acquired 2 Ichigo Boutique Hotels "THE KNOT"

# **HOTEL THE KNOT YOKOHAMA** THE KNOT SAPPORO



# Ichigo's THE KNOT Hotel Brand (2)

#### Restaurant & Bar at THE KNOT

#### **SMOKE DOOR**

**Grill Restaurant Maximizing Potential of Ingredients** 

# LES BOIS THE KNOT SAPPORO Lounge

























Ichigo promotes the revitalization of communities and aims to expand THE KNOT hotel lineup. The hotels are rooted in and promote local communities.

# Driving Value via Ichigo's Hotel Branding

## THE KNOT Boutique Hotels

- Attracting locals in addition to hotel guests
- Fostering ties with local communities, promoting culture, & creating comfortable spaces







THE KNOT

The OneFive: Hotel Brand Focused on *Omotenashi* (Japan's Tradition of Hospitality & Service) via Offering of Selected Food

- Seasonal menus featuring local foods
- Known for welcome afternoon tea and sweets boxes







OneFive Hotels



# Portfolio Growth Opportunity via Ichigo Sponsor Support

# Sponsor Owns 13 Hotels Across Japan, Mainly Lodging-Focused Hotels

#### Sponsor-Owned Hotels By Area

Kanto Koshinetsu



Tokyo





Chugoku/

Shikoku

Yokohama

Utsunomiya, Tochigi

Shinjuku

Hiroshima

#### Kyushu















Fukuoka

Area	No. Of Hotels	Book Value at Acquisition (JPY M)
Kanto Koshienetsu	2	5,331
Tokyo	2	8,211
Kinki	1	5,322
Chugoku/ Shikoku	1	3,962
Kyushu	7	23,940
Total	13	46,767

As of May 31, 2023 (excludes hotels acquired on August 25, 2023)



# **Earnings Forecasts**



# January 2024/July 2024 Forecast Assumptions

Assuming 30 Currently-Owned Hotels & No Rebranding/Re-tenanting Not Assuming Inbound Tourism Increase or Group Tourism Demand From China

Assuming Drop Out of Demand From Japanese Government's Domestic Travel Subsidy Program

	January 2023 Actual	January 2024 Forecast	Difference	YOY Change	(Reference) January 2020 Actual
Occupancy	87.1%	84.6%	-2.5%	-2.9%	84.1%
ADR (JPY)	JPY 7,186	JPY 8,217	+JPY 1,031	+14.3%	JPY 7,664
RevPAR	JPY 6,259	JPY 6,952	+JPY 693	+11.1%	JPY 6,447

	July 2023 Actual	July 2024 Forecast	Difference	YOY Change	(Reference) July 2019 Actual
Occupancy	83.7%	85.5%	+1.8%	+2.1%	86.1%
ADR	JPY 8,957	JPY 8,805	-JPY 152	-1.7%	JPY 8,298
RevPAR	JPY 7,498	JPY 7,525	+JPY 27	+0.4%	JPY 7,143



<sup>\*</sup> Data of 21 hotels for all fiscal periods except the July 2019 fiscal period, which reflects data for 19 hotels excluding Valie Hotel Hiroshima & THE KNOT SAPPORO

# January 2024 Forecast

# No Change From Forecast Announced on August 16, 2023

(JPY million)

	Jan 2023 Actual (A)	Jan 2024 Revised Forecast (B)	vs. Forecast (B) - (A)	Major Factors for Variation
Operating Revenue	1,537	2,094	+557	Increase in variable rent +421 (5 acquired hotels, Kurashiki, Nest Osaka Shinsaibashi, Matsuyama, Sapporo Odori, Nagano, Fukuoka Tenjin, Sapporo Ekimae, Kyoto, Okayama)
Variable Rent	487	752	+265	Decrease in variable rent -156 (Valie Hiroshima, Kumamoto, Nagoya) *Due to termination of contracts leasing all rooms
Fixed Rent	998	1,224	+226	Increase in fixed rent +235 (5 acquired hotels, Kurashiki, Utsunomiya, Osaka Sakaisuji) Decrease in fixed rent -9 (Nagano) Retail rent: 3 acquired hotels +47, Utsunomiya +2, Kumamoto -4
Other (Gains on Sales, etc.)	51	117	+66	Utility income +15, Other income +5
Operating Expenses	755	1,007	+252	AM fee +48, Administrative expenses +6, Utility expenses +15 Fixed asset tax +10, Insurance/Management outsourcing fees, trust fees +18
Repair & Maintenance	21	75	+54	
Depreciation	373	473	+100	
Operating Profit	781	1,086	+305	
Recurring Profit	572	736	+164	Interest expenses +81, Borrowing-related expenses +55 Amortization of share issuance expenses +5, Amortization of bond issuance expenses - 1
Net Income	571	735	+164	
Dividend	JPY 2,240	JPY 2,246	+JPY 6	+0.3% YOY ±0 vs. previous forecast +JPY 112 impact from acquisition of 5 hotels
NOI	1,353	1,813	+460	
Post-Depreciation NOI	980	1,339	+359	
Capex	194	457	+263	Increase due to value-add capex for 5 acquired hotels
No. Of Shares Outstanding	254,974	327,489	+72,515	



# July 2024 Forecast

# Assuming End of Contract for Leasing Rooms to Local Governments & Drop Out of Demand From Government Travel Subsidy Program Dividend +JPY 137 Due to Acquisition of 5 Hotels

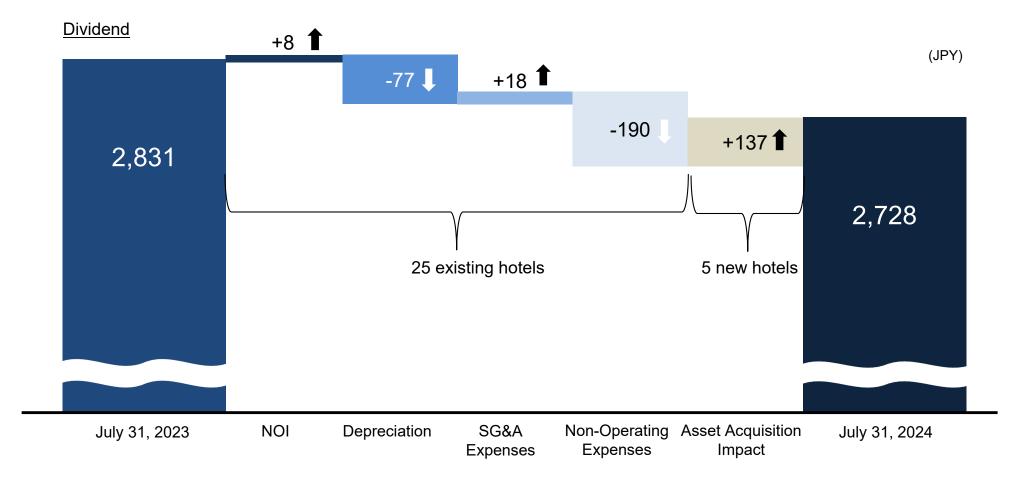
(JPY million)

	Jul 2023 Actual (A)	Jul 2024 Forecast (B)	vs. Forecast (B) - (A)	Major Factors for Variation
Operating Revenue	1,796	2,372	+576	
Variable Rent	756	967	+211	Increase in variable rent +273 (5 acquired hotels, Kurashiki, Nagoya, Okayama, Matsuyama)  Decrease in variable rent -62 (Valie Hiroshima, Kumamoto) *End of leasing all rooms
Fixed Rent	992	1,265	+273	Increase in fixed rent +273 (5 acquired hotels, Kurashiki, Nagano)
Other (Gains on Sales, etc.)	47	139	+92	Retail rent (3 acquired hotels) +67 Utility income +17, Other income +7
Operating Expenses	862	1,142	+280	AM fee +51, Administrative expenses +21, Fixed asset tax +48 Insurance/Management outsourcing fees, trust fees +21, Utility expenses +15
Repair & Maintenance	31	60	+29	
Depreciation	387	481	+94	
Operating Profit	933	1,229	+296	
Recurring Profit	722	894	+172	Interest expenses +114, Borrowing-related expenses +12 Amortization of share issuance expenses +5, Amortization of bond issuance expenses -7, Non-operating income -1
Net Income	721	893	+172	
Dividend	JPY 2,831	JPY 2,728	-JPY 103	-3.6% YOY +JPY 137 impact from acquisition of 5 hotels
NOI	1,589	2,052	+463	
Post-Depreciation NOI	1,201	1,570	+369	
Capex	551	541	-10	
No. Of Shares Outstanding	254,974	327,489	+72,515	



# July 2024 Dividend

Conservative Forecast of Hotel Demand Growth Due to Drop Out of Demand From Japanese Government Travel Subsidy Program Conservative Forecast of Rental Expenses & Non-Operating Expenses Impact of 5 Newly Acquired Hotels on Dividend: +JPY 137 (+5.29%)





# Ichigo's Commitment to ESG





# Ichigo Sustainability Policy

#### **Harmony With the Environment and Recycling**

Ichigo actively monitors and minimizes the environmental impact of its business operations via extending the useful life of its assets, reducing water and water consumption, and recycling.

#### Addressing Climate Change and Shift to Low-Carbon Society

Ichigo seeks to contribute to a low-carbon society and address climate change by lowering its energy consumption and greenhouse gas emissions, using renewable energy, and improving the resilience of its assets.

#### Regulatory and Environmental Compliance

Ichigo complies with all environmental laws and regulations and Ichigo's own independently-established environmental rules. Ichigo also carefully monitors and complies with all applicable changes in laws and regulations.

#### Training, Awareness, and Cooperation With Stakeholders

Ichigo works to increase sustainability awareness via company training sessions, and promotes understanding of its Sustainability Policy among all Ichigo employees and tenant employees working at its assets. Ichigo also works with stakeholders to promote understanding of its Sustainability Policy and implement sustainability initiatives.

#### **Sustainability Performance Communication and Disclosure**

Ichigo communicates this Sustainability Policy and Ichigo's sustainability initiatives to society at large. Ichigo also obtains certifications for its sustainability activities on an ongoing basis.

#### **Sustainable Procurement**

Ichigo implements sustainable procurement measures, including the use of environmentally-friendly construction methods and materials, actively installing energy and resource efficient equipment, and the inclusion of sustainability initiatives as a selection criteria for business partners.

#### **Building a Diverse, Inclusive Organization**

Ichigo respects human rights and works to build a diverse organization where employees work with respect for each other and realize their full potential regardless of race, beliefs, religion, skin color, nationality, age, gender, sexual orientation, gender identity, disabilities, and social status. Ichigo also provides a healthy, comfortable work environment that focuses on employee performance and well-being, and drives organizational growth.

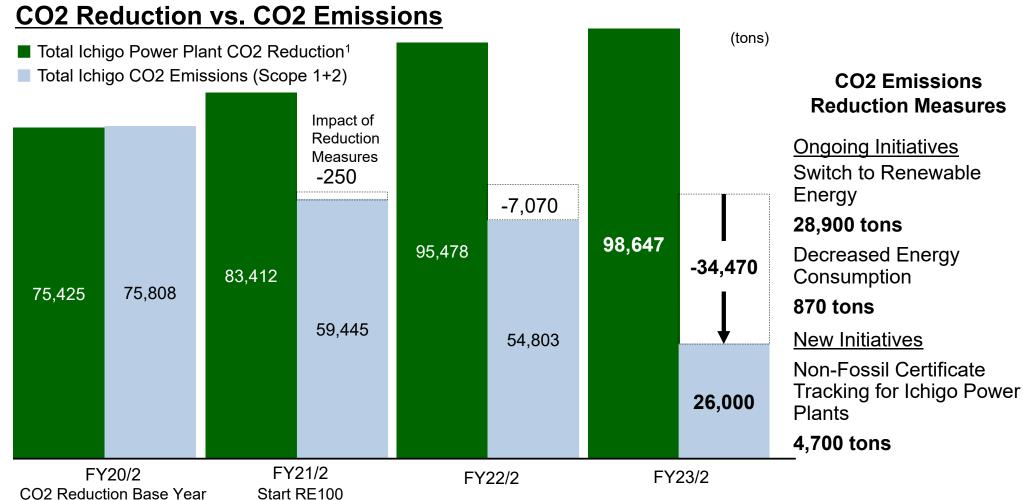
#### **Biodiversity and Ecosystem Preservation**

Ichigo contributes to the preservation of biodiversity and ecosystems via the addition of greenery to the interiors and exteriors of its assets, primarily using native plants.



# Ichigo Climate Positive: CO2 Reduction > Emissions

Ongoing Ichigo Clean Energy Production Growth & Renewable Energy Transition & Carbon Offsets

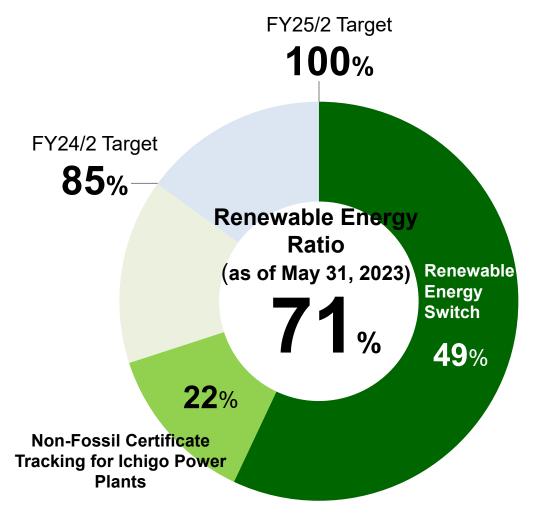


一期一会

<sup>&</sup>lt;sup>1</sup> Calculated using each EPCO's adjusted CO2 emission factor disclosed by the Ministry of Environment as a fixed constant for each period

# On Track Toward Achieving 2025 RE100 Target

#### Ichigo RE100 Progress



FY23/2 Renewable Energy Transition Impact

**CO2** Reduction

**35,000** tons p.a.

CO<sub>2</sub> Emissions of Cars



**×** 15,200 cars p.a.

RE100 CLIMATE GROUP







Includes all Ichigo, Ichigo Hotel (3463), and Ichigo Office (8975) assets

# Ichigo ESG – Environmental

## Sustainability-Driven & Climate Positive

**Effective Use of Existing Real Estate** 

# Preserve & Improve Real Estate to End Wasteful Demolition

Ichigo's Sustainable Real Estate business has a proven track record of preserving and improving existing real estate. Ichigo will build on this long-standing commitment to sustainability by developing new technologies to extend the lives of buildings and other social infrastructure 100 years and beyond.

# Ichigo's Sustainable Real Estate Preserve & Create Value





Services Increase
+ = Tenant
Renovate & Satisfaction

Repair

Improve aesthetics and comfort Seismic reinforcements Regulatory compliance Increase energy efficiency **Towards a Net Zero Carbon Society** 

# Community-Based, Productive Use of Idle Land for Clean Energy

Ichigo will not build power plants that require the clearing of wooded land or the altering of the landscape in a way that increases the risk of floods, landslides, or other water-related disasters, or that face opposition from local communities.



**Annual Power Production** 

**222,927,029** kWh

Equivalent to annual Energy consumption of 51.600 households

**Annual CO2 Reduction** 



**98,647,576** kg

Equivalent to annual CO2 emission of 43,000 cars

\* Mar 2022 - Feb 2023 Actuals

#### **J-REIT Initiatives**

#### <u>Pro-Active Environmental</u> Certifications



Ichigo

By obtaining certifications such as GRESB, CASBEE, BELS, and DBJ Green Building, Ichigo is demonstrating our long-standing commitment to sustainability via initiatives that benefit investors, tenants, clients, and other stakeholders.

#### Ichigo Hotel (3463)

#### Certifications

 The OneFive Tokyo Shibuya (BELS, 4 stars)

#### GRESB (Since 2021)

 Received Green Star for 2 years in a row.
 Evaluated for ESG, management, & performance

# Transition to Renewable Energy

- Completed at 9 hotels
- To be transitioned sequentially at other hotels

#### Ichigo Office (8975)

#### Certifications

- 22 (19 assets)
- 32.0% of total leasable office area

#### GRESB (Since 2016)

 Received Green Star for 6 years in a row. Evaluated for ESG, management, & performance

#### <u>Transition to Renewable</u> <u>Energy</u>

 Completed at all 74 assets by April 2023 (excludes partially-owned assets)

(as of July 31, 2023)



# Ichigo ESG – Social

**Contributing to Regional Revitalization** 

Ichigo works to revitalize local communities

development. Ichigo's model of preserving

and improving existing real estate creates

clean energy plants also support their host

jobs and supports businesses, and our

communities by providing new and

sustainable sources of income.

and promote regional economic

### **Contributing to a Sustainable Society**

# Ichigo **ESG**



As a top partner of the J.League professional soccer league, we support the league's mission to promote community development. Ichigo supports outstanding athletes in weightlifting, rifle shooting, and

**Sports Initiatives** 

#### **Ichigo University**

Ichigo established Ichigo University in May 2013 to support employees' continuing education and personal growth.

Ichigo University courses are taught by employees and external professionals who are specialists in their fields and have deep experience.

Average Annual Number of Courses: 30

#### THE KNOT TOKYO Shinjuku Hotel / Tokvo

https://hotel-theknot.jp/tokyoshinjuku/en



Miyako City

Retail Asset / Miyazaki www.miyakocity.com

#### Ichigo University Classes





Online







track and field.

Chisato Kivovama (Track and Field)



Certified as a Sports Yell Company & Tokyo Metropolitan YELL COMPANY **Government Sports** 

Promotion Company for 6th year in a row

Ichigo Sports Site (Japanese only) www.ichigo.gr.ip/ichigosports







### Ichigo ESG – Governance

### **Global Best Practice Governance**





Governance

### No Fixed Fee, Performance Fee-Only Structure

- ✓ Shifted to performancelinked fee structure to support shareholder value creation on February 1, 2019
- ✓ Pro-active, dynamic management of Ichigo Hotel assets on behalf of shareholders

#### **Best Practice Governance**

#### REIT

- ✓ Monitors Asset Management Company
- All Ichigo Hotel Directors are Independent Directors
- Active dialogue and effective internal controls via Board discussions led by REIT Executive Director
- Draw upon expertise of REIT Supervisory Directors (qualified lawyers & accountants)

### Asset Management Company (AMC)

- √ Best Practice
- Majority of AMC Directors (2 of 4) are Independent Directors
- Independent asset management team & best practice execution on behalf of Ichigo Hotel REIT within AMC
- Compliance and Audit are directly under the AMC President to monitor and review critical compliance matters
- Ensure objectivity by including third-party, independent lawyers and accountants in the Investment and Risk & Compliance Committees

Only 2 J-REITS (out of 60), including Ichigo Hotel (3463) and Ichigo Office (8975), have both an Asset Management Company (AMC) board that has a majority of Independent Directors and whose AMC President does NOT serve as the Executive Director of the REIT

#### Independence of the Investment Corporation From AMC

→ 24 of 60 J-REITs have AMC Presidents serving as Executive Director of the REIT

All Ichigo Hotel Directors are Independent

#### Independent Directors at AMC

→ Only 5 Asset Management Companies have any Independent Directors

2 of 4 Ichigo Investment Advisors' Directors are Independent

\* Based on research as of August 31, 2023



### Appendix: Portfolio Details



### Portfolio Lease Details

### Operator Diversification Driving Earnings Stability

(as of July 31, 2023)

<u>-</u>					(as of July 51, 202
Lease Terms	Fixed Rent	Fixed + Va	ariable Rent	Variable Rent	Total
Form of Contract	Lease	Lease	Lease	Lease	-
Fixed Rent	Yes	Yes	Yes	_	_
Variable Rent	-	Fixed Portion of Revenue Upside	Fixed Portion of Hotel GOP	Excess Above Fixed Portion of Hotel GOP	_
Rental Income (Jul 2023 Actual)	JPY 473M (27.1%)	JPY 88M (5.1%)	JPY 1,143M (65.4%)	Not Available <sup>1</sup>	JPY 1,748M (100%)
Number of Hotels	8 Hotels	2 Hotels	14 Hotels	1 Hotel	25 Hotels
Total Acquisition Price	JPY 13.90B (25.4%)	JPY 4.16B (7.6%)	JPY 35.24B (64.3%)	JPY 1.49B (2.7%)	JPY 54.78B (100%)
Hotels	Comfort Hotel Kushiro Comfort Hotel Hamamatsu Comfort Hotel Central International Airport Comfort Hotel Suzuka Hotel Livemax Nihombashi-Hakozaki Urbain Hiroshima Executive Washington Hotel Plaza Shimonoseki Eki Nishi Hotel Sunshine Utsunomiya	Hotel Wing International Nagoya     Hotel Wing International Kobe Shin Nagata Ekimae	Nest Hotel Sapporo Ekimae Nest Hotel Sapporo Odori Nest Hotel Osaka Shinsaibashi Nest Hotel Matsuyama Nest Hotel Kumamoto Smile Hotel Tokyo Asagaya Smile Hotel Kyoto Shijo Smile Hotel Nagano Valie Hotel Hiroshima The OneFive Fukuoka Tenjin The OneFive Garden Kurashiki The OneFive Tokyo Shibuya The OneFive Okayama The OneFive Osaka Sakaisuji	Capsule Plus Yokohama	_



Operator did not provide consent to disclose information

### **Individual Hotel Summary**

(as of July 31, 2023)

						Acquisition	Book Value	Jul 2023 A	ppraisal	Unrealized
	Hotel No.	Hotel Name	Lease Terms	Location	Leasable Area (m²)	Price (JPY M)	(JPY M) (A)	Value (JPY M) (B)	Cap Rate (%)	Gains (JPY M) (B) - (A)
	A-1	Nest Hotel Sapporo Ekimae	Variable + Fixed Rent	Sapporo	5,734.93	2,160	2,139	2,590	5.1	+450
	A-2	Nest Hotel Sapporo Odori	Variable + Fixed Rent	Sapporo	5,638.78	1,450	1,415	1,820	5.0	+404
	A-3	Comfort Hotel Kushiro	Fixed Rent	Kushiro, Hokkaido	3,180.58	300	272	365	5.5	+92
	B-1	Capsule Plus Yokohama	Variable Rent	Yokohama	1,183.26	1,490	1,549	1,330	4.7	-219
	B-2	Smile Hotel Nagano	Variable + Fixed Rent	Nagano	1,921.45	670	728	717	4.9	-11
	B-3	Hotel Sunshine Utsunomiya	Fixed Rent	Utsunomiya, Tochigi	5,267.16	2,200	2,264	2,420	4.9	+155
	C-1	Smile Hotel Tokyo Asagaya	Variable + Fixed Rent	Tokyo	2,721.70	3,910	3,833	4,640	4.3	+806
	C-3	Hotel Livemax Nihombashi-Hakozaki	Fixed Rent	Tokyo	853.00	1,360	1,251	1,380	4.6	+128
	C-4	The OneFive Tokyo Shibuya	Variable + Fixed Rent	Tokyo	1,470.52	3,700	3,786	4,240	3.4	+453
	D-1	Comfort Hotel Hamamatsu	Fixed Rent	Hamamatsu, Shizuoka	4,173.92	1,550	1,371	1,780	5.1	+408
	D-2	Hotel Wing International Nagoya	Variable + Fixed Rent	Nagoya	5,255.66	2,670	2,683	2,150	4.7	-533
	D-3	Comfort Hotel Central International Airport	Fixed Rent	Tokoname, Aichi	11,599.63	5,308	5,156	5,800	4.1	+643
Hotel	D-4	Comfort Hotel Suzuka	Fixed Rent	Suzuka, Mie	2,186.65	300	282	354	5.1	+71
	E-1	Smile Hotel Kyoto Shijo	Variable + Fixed Rent	Kyoto	4,891.84	4,480	4,501	3,690	4.4	-811
	E-3	The OneFive Osaka Sakaisuji	Variable + Fixed Rent	Osaka	3,568.32	1,630	1,744	1,230	4.8	-514
	E-4	Hotel Wing International Kobe Shin Nagata Ekimae	Variable + Fixed Rent	Kobe	4,540.90	1,490	1,361	1,870	4.6	+508
	E-5	Nest Hotel Osaka Shinsaibashi	Variable + Fixed Rent	Osaka	8,057.26	7,600	7,484	5,650	4.4	-1,834
	F-1	The OneFive Okayama	Variable + Fixed Rent	Okayama	5,543.70	1,200	1,180	1,900	5.7	+719
	F-2	Nest Hotel Matsuyama	Variable + Fixed Rent	Matsuyama, Ehime	6,671.94	1,610	1,632	2,030	5.6	+397
	F-3	Urbain Hiroshima Executive	Fixed Rent	Hiroshima	2,756.20	1,800	1,751	1,990	5.4	+238
	F-4	The OneFive Garden Kurashiki	Variable + Fixed Rent	Kurashiki, Okayama	3,964.19	1,725	2,137	2,430	4.9	+292
	F-5	Valie Hotel Hiroshima	Variable + Fixed Rent	Hiroshima	4,332.50	1,500	1,533	1,740	4.8	+206
	F-6	Washington Hotel Plaza Shimonoseki Eki Nishi	Fixed Rent	Shimonoseki, Yamaguchi	5,709.35	1,080	1,036	1,220	4.8	+183
	G-1	The OneFive Fukuoka Tenjin	Variable + Fixed Rent	Fukuoka	1,910.94	1,380	1,437	2,230	4.2	+792
	G-3	Nest Hotel Kumamoto	Variable + Fixed Rent	Kumamoto	6,404.36	2,220	2,166	2,440	5.2	+273
				Total (25 Hotels)	109,538.74	54,783	54,704	58,006	4.6	+3,301



### July 2023 Fiscal Period Individual Hotel Operating Results

(year-on-year)

Hotel				No. of		July 2023 (February 2023 - July 2023)						
No.	Hotel Name	Lease Terms	Location	Guest Rooms	RevP	AR (JPY)	Occupar	тсу (%)	ADF	R (JPY)	Revenue	(JPY M)
A-1	Nest Hotel Sapporo Ekimae	Variable + Fixed Rent	Sapporo	162	10,861	(+110.7%)	95.0%	(+0.8%)	11,432	(+108.9%)	373.4	(+103.7%)
A-2	Nest Hotel Sapporo Odori	Variable + Fixed Rent	Sapporo	121	10,217	(+90.8%)	86.2%	(-9.4%)	11,847	(+110.6%)	245.8	(+76.5%)
A-3	Comfort Hotel Kushiro	Fixed Rent	Kushiro, Hokkaido	126	6,352	(+40.1%)	90.2%	(+17.5%)	7,045	(+19.2%)	151.2	(+37.7%)
B-2	Smile Hotel Nagano	Variable + Fixed Rent	Nagano	76	6,651	(-)	98.0%	(-)	6,787	(-)	80.9	(-)
B-3	Hotel Sunshine Utsunomiya	Fixed Rent	Utsunomiya, Tochigi	160	5,389	(-28.0%)	75.1%	(-19.8%)	7,180	(-10.2%)	203.8	(-6.2%)
C-1	Smile Hotel Tokyo Asagaya	Variable + Fixed Rent	Tokyo	112	11,932	(+83.7%)	99.6%	(+2.8%)	11,976	(+78.7%)	243.9	(+82.7%)
C-4	The OneFive Tokyo Shibuya	Variable + Fixed Rent	Tokyo	72	17,233	(+174.1%)	98.8%	(-0.2%)	17,437	(+174.5%)	229.1	(+179.3%)
D-1	Comfort Hotel Hamamatsu	Fixed Rent	Hamamatsu, Shizuoka	196	5,719	(+55.6%)	82.5%	(+20.7%)	6,934	(+28.9%)	202.9	(+55.6%)
D-2	Hotel Wing International Nagoya	Variable + Fixed Rent	Nagoya	224	3,699	(-32.2%)	60.0%	(-40.0%)	6,162	(+13.0%)	156.0	(-29.5%)
D-3	Comfort Hotel Central International Airport	Fixed Rent	Tokoname, Aichi	346	6,062	(+44.7%)	67.9%	(+21.0%)	8,923	(+19.5%)	387.9	(+43.5%)
D-4	Comfort Hotel Suzuka	Fixed Rent	Suzuka, Mie	105	4,811	(+15.3%)	77.1%	(+4.5%)	6,238	(+10.3%)	92.0	(+15.0%)
E-1	Smile Hotel Kyoto Shijo	Variable + Fixed Rent	Kyoto	144	5,326	(+135.5%)	67.2%	(+12.0%)	7,925	(+110.3%)	145.9	(+126.1%)
E-3	The OneFive Osaka Sakaisuji	Variable + Fixed Rent	Osaka	130	6,664	(+151.5%)	96.8%	(+0.6%)	6,887	(+150.0%)	157.3	(+150.1%)
E-4	Hotel Wing International Kobe Shin Nagata Ekimae	Variable + Fixed Rent	Kobe	133	6,065	(+29.2%)	71.6%	(+13.0%)	8,469	(+14.3%)	159.0	(+31.0%)
E-5	Nest Hotel Osaka Shinsaibashi	Variable + Fixed Rent	Osaka	302	6,284	(+181.3%)	76.3%	(+23.8%)	8,240	(+127.2%)	344.9	(+156.6%)
F-1	The OneFive Okayama	Variable + Fixed Rent	Okayama	208	5,732	(+62.1%)	98.8%	(+1.0%)	5,803	(+60.4%)	221.6	(+59.7%)
F-2	Nest Hotel Matsuyama	Variable + Fixed Rent	Matsuyama, Ehime	190	4,704	(+25.6%)	79.9%	(+4.0%)	5,889	(+20.7%)	209.9	(+29.3%)
F-3	Urbain Hiroshima Executive	Fixed Rent	Hiroshima	171	4,678	(+118.2%)	60.8%	(+53.2%)	7,692	(+42.4%)	144.8	(+118.2%)
F-4	The OneFive Garden Kurashiki	Variable + Fixed Rent	Kurashiki, Okayama	107	7,464	(+133.8%)	90.0%	(+103.3%)	8,291	(+15.0%)	131.7	(+92.6%)
F-5	Valie Hotel Hiroshima	Variable + Fixed Rent	Hiroshima	171	5,837	(-22.2%)	79.5%	(-20.5%)	7,339	(-2.1%)	191.3	(-18.1%)
G-1	The OneFive Fukuoka Tenjin	Variable + Fixed Rent	Fukuoka	77	10,459	(+166.0%)	97.8%	(+4.5%)	10,693	(+154.7%)	152.9	(+152.1%)
G-3	Nest Hotel Kumamoto	Variable + Fixed Rent	Kumamoto	201	4,758	(-4.8%)	79.5%	(-20.5%)	5,986	(+19.7%)	179.6	(-1.7%)
	Other											
Varia	ble Rent Hotels			2,523	6,949	(+57.9%)	83.1%	(-2.1%)	8,359	(+61.3%)	3,223.2	(+59.6%)
Fixed	Rent Hotels			1,466	5,664	(+33.5%)	73.8%	(+12.2%)	7,670	(+19.0%)	1,243.9	(+38.1%)
Total				3,989	6,532	(+50.2%)	80.1%	(+1.7%)	8,153	(+47.6%)	4,467.1	(+53.0%)



Operating Results data for Hotel Livemax Nihombashi-Hakozaki, Capsule Plus Yokohama, and Washington Hotel Plaza Shimonoseki Eki Nishi are consolidated under Other, because the hotel operators did not provide consent to disclose hotel-specific data. Fixed Rent Hotels and Total include Hotel Livemax Nihombashi-Hakozaki's operating results.

Pre-acquisition data for acquired hotels are based on data received from the previous owners. Smile Hotel Nagano is excluded from the above data because the hotel operators did not give consent to disclose hotel-specific data that would allow for year-on-year comparisons

### **Individual Hotel Financials**

(JPY thousand)

			A-1	A-2	A-3	B-2	B-3	C-1	C-4	D-1	D-3	D-4	E-1	E-3	E-5	F-1	F-2	F-4	F-5	G-1	G-3	,
		Total	Nest Hotel Sapporo Ekimae	Nest Hotel Sapporo Odori	Comfort Hotel Kushiro	Smile Hotel Nagano	Hotel Sunshine Utsunomiya	Smile Hotel Tokyo Asagaya	The OneFive Tokyo Shibuya	Comfort Hotel Hamamatsu	Comfort Hotel Central International Airport	Comfort Hotel Suzuka	Smile Hotel Kyoto Shijo	The OneFive Osaka Sakaisuji	Nest Hotel Osaka Shinsaibashi	The OneFive Okayama	Nest Hotel Matsuyama	The OneFive Garden Kurashiki	Valie Hotel Hiroshima	The OneFive Fukuoka Tenjin	Nest Hotel Kumamoto	Other
(A) Re	ntal Income	1,796,545	130,126	81,202	18,419	29,952	64,263	141,555	119,676	55,361	151,441	15,442	50,930	56,555	149,401	90,503	62,634	24,375	92,392	73,977	70,579	317,751
	Fixed Rent	992,218	31,129	27,072	18,419	3,677	57,799	61,603	47,568	55,361	151,441	15,442	30,744	11,425	66,291	62,161	36,323	10,646	29,137	34,056	25,134	216,780
	Variable Rent	756,458	98,996	54,130	-	26,274	-	79,952	72,108	-	-	-	20,185	45,129	83,110	28,342	26,311	13,728	62,655	39,920	45,445	60,167
	Other Rent	47,868	-	-	_	-	6,463	_	-	-	-	-	-	-	-	-	-	-	600	_	-	40,804
(B) Re	ntal Expenses	207,031	8,079	9,985	5,435	12,928	6,389	10,351	8,403	3,426	14,748	3,456	6,528	6,741	18,904	6,580	6,615	9,076	10,858	4,948	7,574	45,995
	Outsourcing Fees	18,923	600	600	900	480	780	2,798	600	600	570	540	600	915	1,200	600	720	600	720	600	780	3,720
	Insurance	4,235	208	221	117	64	213	121	75	135	395	68	182	139	342	205	279	136	180	75	250	822
	Repair Expenses	31,684	1,604	310	-	4,921	305	3,174	2,268	-	783	709	90	1,718	1,216	1,577	847	3,855	5,283	190	1,149	1,680
	Taxes	127,420	5,250	8,430	4,008	1,257	4,727	3,747	5,097	2,420	12,541	1,729	5,296	3,600	15,735	3,760	4,341	4,122	4,306	3,718	4,983	28,343
	Other Expenses	24,768	415	424	409	6,205	363	510	362	270	458	410	359	367	410	437	427	362	367	365	410	11,429
(C NC	)I - (B)	1,589,514	122,046	71,216	12,983	17,023	57,874	131,203	111,272	51,935	136,693	11,986	44,401	49,813	130,497	83,923	56,019	15,299	81,534	69,028	63,005	271,756
(D) De	preciation	387,515	17,219	18,012	5,840	6,905	4,555	22,941	8,075	15,646	35,692	4,471	17,641	10,550	35,854	17,696	20,323	21,576	22,537	8,905	22,251	70,815
Inc	t Rental come ) - (D)	1,201,998	104,827	53,204	7,143	10,117	53,318	108,262	103,197	36,289	101,000	7,514	26,759	39,263	94,642	66,226	35,695	-6,277	58,996	60,122	40,753	200,940

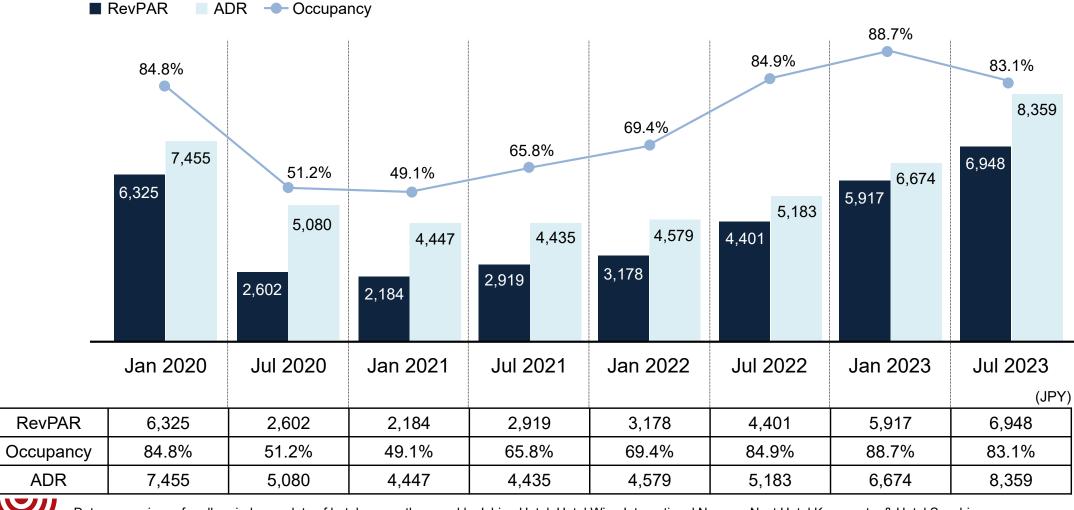
<sup>\*</sup> Rents for Hotel Wing International Nagoya, Hotel Wing International Kobe Shin Nagata Ekimae, Hotel Livemax Nihombashi-Hakozaki, Capsule Plus Yokohama, Urbain Hiroshima Executive, and Washington Hotel Plaza Shimonoseki Eki Nishi, as well as retail income of The OneFive Osaka Sakaisuji, Smile Hotel Tokyo Asagaya, and Nest Hotel Kumamoto are included in Other, as the operators did not provide consent to disclose the data.



### RevPAR, ADR, & Occupancy Recovery On Track

### Hotel Earnings Recovering, RevPAR Exceeding Pre-Covid Levels

Variable Rent Hotels (Jan 2020 – Jul 2023)





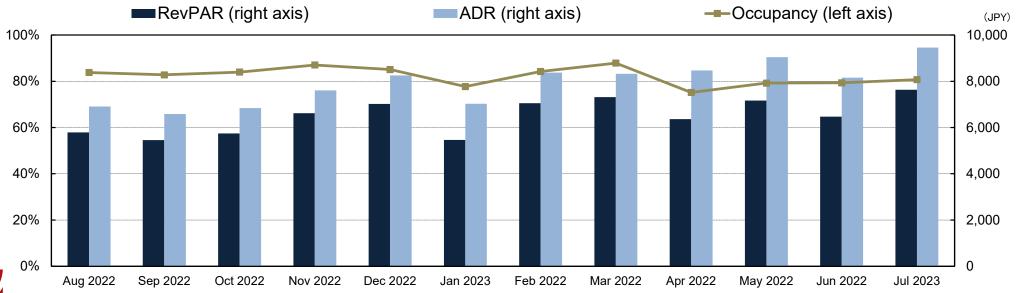
Data comparisons for all periods use data of hotels currently owned by Ichigo Hotel. Hotel Wing International Nagoya, Nest Hotel Kumamoto, & Hotel Sunshine Utsunomiya impacted from April 2023 by end of leasing all guest rooms to local governments. Pre-acquisition data for acquired hotels are based on data received from the previous owners.

### Fixed/Variable Rent, RevPAR, ADR, & Occupancy Trends

Fixed/Variable Rent (JPY thousand)

			Jul 2022	2	Jan 202	3	Jul 2023	3
			Rent	Ratio	Rent	Ratio	Rent	Ratio
	Fix	ed	940,896	75.4%	1,029,850	67.0%	1,021,552	56.9%
Rent		Fixed Rent from Operators	911,701	73.0%	998,059	64.9%	992,218	55.2%
å		Other (Rent from Retail Tenants)	29,194	2.3%	31,790	2.1%	29,333	1.6%
	Va	riable Rent	291,515	23.4%	487,291	31.7%	756,458	42.1%
Ot	her (	Utility Income)	15,960	1.3%	20,059	1.3%	18,535	1.0%
		Total	1,248,372	100%	1,537,201	100%	1,796,545	100%

Operating Results (Aug 2022 - Jul 2023)

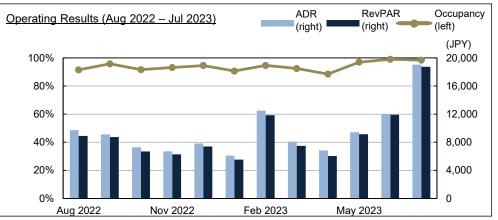




#### A-1 Nest Hotel Sapporo Ekimae

Location	Sapporo
Access	5-minute walk from Sapporo Station on Sapporo City Metro Namboku Line
Operator	Nest Hotel Japan Corporation
Guest Rooms	162
Acquisition Price	JPY 2.16B

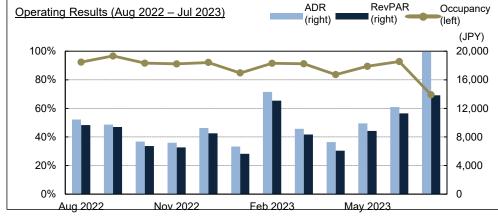




#### A-2 Nest Hotel Sapporo Odori

Location	Sapporo
Access	4-minute walk from Odori Station on Sapporo City Metro Namboku Line
Operator	Nest Hotel Japan Corporation
Guest Rooms	121
Acquisition Price	JPY 1.45B







#### **B-1 Capsule Plus Yokohama**

Location	Yokohama, Kanagawa
Access	6-minute walk from Yokohama Station on JR/ Subway Line
Operator	nine hours Inc.
Guest Rooms	169
Acquisition Price	JPY 1.49B

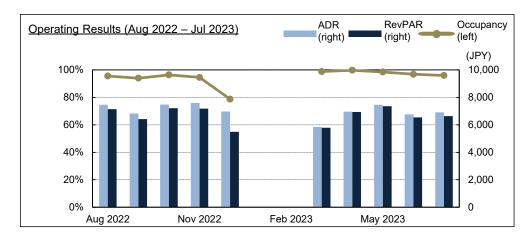


The hotel operator did not give consent to disclose data.

#### **B-2 Smile Hotel Nagano**

Location	Nagano
Access	3-minute walk from Nagano Station on JR Hokuriku Shinkansen Line
Operator	K.K. Hospitality Operations
Guest Rooms	76
Acquisition Price	JPY 670M





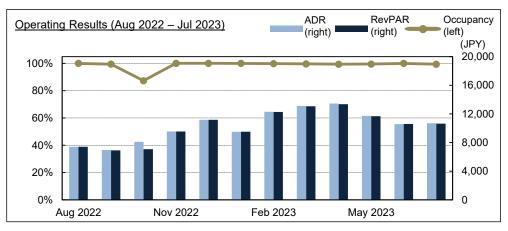


<sup>\*</sup> Closed for rebranding from December 12, 2022 to February 28, 2023. Reopened in March 2023.

#### C-1 Smile Hotel Tokyo Asagaya

Location	Suginami-ku, Tokyo
Access	1-minute walk from Asagaya Station on JR Chuo and Sobu Lines
Operator	K.K. Hospitality Operations
Guest Rooms	112
Acquisition Price	JPY 3.9B

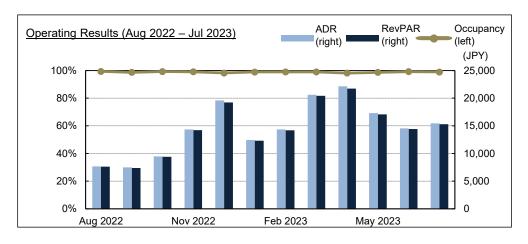




#### C-4 The OneFive Tokyo Shibuya

Location	Shibuya-ku, Tokyo
Access	6-minute walk from Shibuya Station on JR, Tokyu, Keio, and Tokyo Metro Lines
Operator	OneFive Hotels Inc.
Guest Rooms	72
Acquisition Price	JPY 3.7B



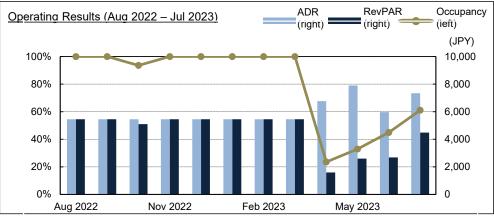




#### **D-2 Hotel Wing International Nagoya**

Location	Nagoya
Access	2-minute walk from Marunouchi Station on both Nagoya Subway Network Sakuradori Line and Tsurumai Line
Operator	Minacia Co., Ltd.
Guest Rooms	224
Acquisition Price	JPY 2.67B






<sup>\*</sup> Aichi Prefecture has temporarily leased all rooms of Hotel Wing International until March 31, 2023.

#### E-1 Smile Hotel Kyoto Shijo

Location	Kyoto
Access	5-minute walk from Shijo Station on Kyoto City Subway Karasuma Line and Karasuma Station on Hankyu Kyoto Main Line
Operator	K.K. Hospitality Operations
Guest Rooms	144
Acquisition Price	JPY 4.48B



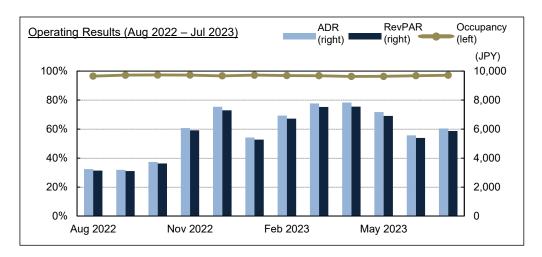




#### E-3 The OneFive Osaka Sakaisuji

Location	Osaka
Access	5-minute walk from Sakaisuji-Hommachi Station on Osaka Municipal Subway Chuo Line
Operator	OneFive Hotels Inc.
Guest Rooms	130
Acquisition Price	JPY 1.63B

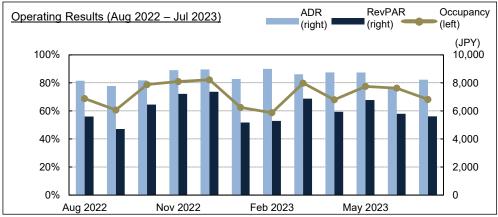




#### E-4 Hotel Wing International Kobe Shin Nagata Ekimae

Location	Kobe
Access	2-minute walk from Shin Nagata Station on JR Kobe Line and JR Sanyo Honsen Line
Operator	Minacia Co., Ltd.
Guest Rooms	133
Acquisition Price	JPY 1.49B







#### E-5 Nest Hotel Osaka Shinsaibashi

Location	Osaka
Access	1-minute walk from Nagahoribashi Station on Osaka Municipal Subway Sakaisuji Line
Operator	Nest Hotel Japan Corporation
Guest Rooms	302
Acquisition Price	JPY 7.60B

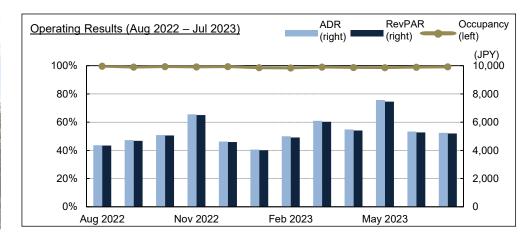




#### F-1 The OneFive Okayama

Location	Okayama
Access	15-minute walk from Okayama Station on Sanyo Shinkansen, Sanyo Main Line, Uno Line
Operator	OneFive Hotels Inc.
Guest Rooms	208
Acquisition Price	JPY 1.20B








#### F-2 Nest Hotel Matsuyama

Location	Matsuyama, Ehime
Access	25-minute drive from Matsuyama Airport, 3-minute walk from Katsuyamacho Station on Iyo Railway Jonan Line
Operator	Nest Hotel Japan Corporation
Guest Rooms	190
Acquisition Price	JPY 1.61B

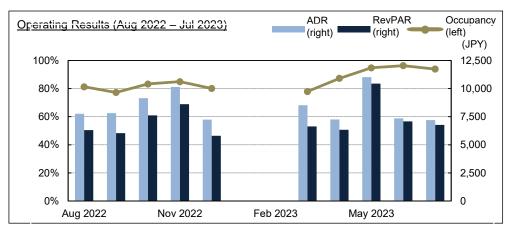




#### F-4 The OneFive Garden Kurashiki

Location	Kurashiki, Okayama
Access	8-minute walk from Kurashiki Station on JR Sanyo Main Line
Operator	OneFive Hotels Inc.
Guest Rooms	107
Acquisition Price	JPY 1.73B








<sup>\*</sup> Closed for renovations during January and February 2023. Reopened in March 2023.

#### F-5 Valie Hotel Hiroshima

Location	Hiroshima
Access	3-minute walk from Jogakuin-mae Station on Hiroden Tram Line
Operator	The Court Co., Ltd.
Guest Rooms	171
Acquisition Price	JPY 1.50B



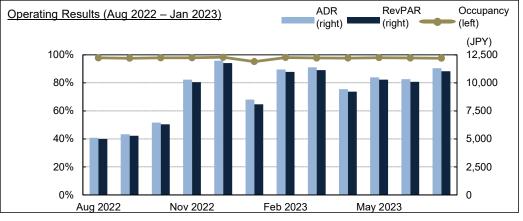


<sup>\*</sup> Hiroshima Prefecture temporarily leased all rooms of the Valie Hotel Hiroshima until March 31, 2023.

#### G-1 The OneFive Fukuoka Tenjin

Location	Fukuoka
Access	6-minute walk from Tenjin Station on Fukuoka City Subway Kuko Line
Operator	OneFive Hotels Inc.
Guest Rooms	77
Acquisition Price	JPY 1.38B







#### G-3 Nest Hotel Kumamoto

Location	Kumamoto
Access	2-minute walk from Nishikarashimacho Station on Kumamoto City Tram Line
Operator	Nest Hotel Japan Corporation
Guest Rooms	201
Acquisition Price	JPY 2.22B





<sup>\*</sup> Kumamoto Prefecture temporarily leased all rooms of the Nest Hotel Kumamoto until March 31, 2023.



### **Fixed Rent Hotel Details**

#### A-3 Comfort Hotel Kushiro

Location	Kushiro, Hokkaido
Access	2-minute walk from Kushiro Station on JR Nemuro Main Line
Operator	Greens Co., Ltd.
Guest Rooms	126
Acquisition Price	JPY 300M



#### B-3 Hotel Sunshine Utsunomiya

Location	Utsunomiya, Tochigi
Access	5-minute walk from Utsunomiya Station on JR Tohoku Main Line, Tohoku Shinkansen
Operator	GK S Hotel Operations Utsunomiya
Guest Rooms	160
Acquisition Price	JPY 2.2B



#### C-3 Hotel Livemax Nihombashi-Hakozaki

Location	Chuo-ku, Tokyo
Access	3-minute walk from Suitengumae Station on Tokyo Metro Hanzomon Line
Operator	Live Max Inc.
Guest Rooms	48
Acquisition Price	JPY 1.36B



#### **D-1 Comfort Hotel Hamamatsu**

Location	Hamamatsu, Shizuoka		
Access	2-minute walk from Hamamatsu Station on JR Tokaido Main Line, Tokaido Shinkansen		
Operator	Greens Co., Ltd.		
Guest Rooms	196		
Acquisition Price	JPY 1.55B		





### **Fixed Rent Hotel Details**

#### **D-3 Comfort Hotel Central International Airport**

Location	Tokoname, Aichi
Access	5-minute walk from Central International Airport, 3-minute walk from Central International Airport Station on Meitetsu Airport Line
Operator	Greens Co., Ltd.
Guest Rooms	346
Acquisition Price	JPY 5.31B



#### D-4 Comfort Hotel Suzuka

Location	Suzuka, Mie
Access	3-minute walk from Shirako Station on Kintetsu Nagoya Line
Operator	Greens Co., Ltd.
Guest Rooms	105
Acquisition Price	JPY 300M



#### F-3 Urbain Hiroshima Executive

Location	Hiroshima		
Access	6-minute walk from Hiroshima Station on JR Sanyo Shinkansen and Sanyo Main Line		
Operator	Yuki Corporation		
Guest Rooms	171		
Acquisition Price	JPY 1.80B		



#### F-6 Washington Hotel Plaza Shimonoseki Eki Nishi

Location	Shimonoseki, Yamaguchi			
Access	3-minute walk from Shimonoseki Station on JR Sanyo Main Line			
Operator	Washington Hotel Corp.			
Guest Rooms	238			
Acquisition Price	JPY 1.08B			





### Appendix: Loan Details & Shareholder Composition

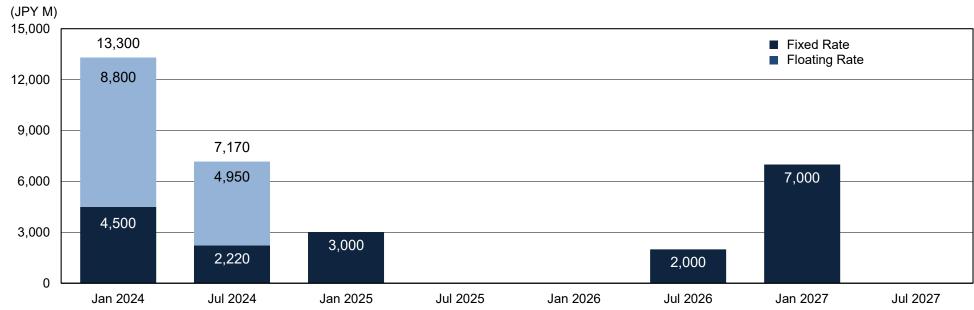


### Stable Financial Base

### **Outstanding Loan Balance**

	Jul 31, 2021	Jan 31, 2022	Jul 31, 2022	Jan 31, 2023	Jul 31, 2023	Aug 25, 2023 (Reference)
Amount	JPY 25.47B	JPY 32.47B				
Long-Term Loan Ratio	72.5%	72.5%	70.7%	63.7%	46.0%	57.7%
Fixed Rate Ratio	70.7%	70.7%	70.7%	63.7%	46.0%	57.7%
Average Interest Rate	0.75%	0.77%	0.77%	0.76%	0.70%	0.77%
Average Remaining Maturity	1.8 years	1.6 years	1.1 years	1.0 years	0.7 years	1.1 years
LTV (Total Assets Basis)	43.2%	42.9%	42.9%	42.6%	43.1%	_

#### **Distribution of Loan Maturities**



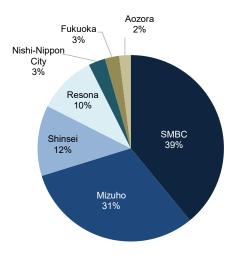


### **Loan Details**

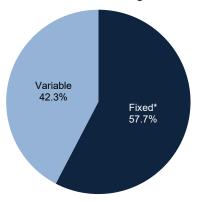
Loan	Lender	Amount (JPY M)	Floating/ Fixed	Interest Rate (%)	Borrowing Date	Maturity
Term Loan 5	SMBC, Mizuho, SBI Shinsei, Resona, Fukuoka, Nishi-Nippon City	4,500	Fixed	0.98500%	August 17, 2016	August 31, 2023
Term Loan 9	SMBC, Mizuho, SBI Shinsei, Resona	1,500	Fixed	0.92000%	November 30, 2018	November 29, 2024
Term Loan 10	SMBC, Mizuho, SBI Shinsei, Resona, Nishi- Nippon City	2,220	Fixed	0.75450%	April 25, 2019	April 30, 2024
Term Loan 11	SMBC, Mizuho, SBI Shinsei, Resona, Aozora	1,500	Fixed	0.73575%	July 19, 2019	November 29, 2024
Term Loan 13	SMBC, Mizuho, SBI Shinsei, Resona, Fukuoka, Nishi-Nippon City	2,000	Fixed	0.65600%	February 28, 2020	February 27, 2026
Term Loan 18	SMBC, Mizuho, SBI Shinsei, Resona	7,000	Variable	0.57000%	November 30, 2022	November 30, 2023
Term Loan 19	SMBC, Mizuho, SBI Shinsei, Resona, Fukuoka, Nishi-Nippon City	1,800	Variable	0.57000%	January 31, 2023	January 31, 2024
Term Loan 20	SMBC	450	Variable	0.57000%	February 28, 2023	February 29, 2024
Term Loan 21	SMBC, Mizuho, SBI Shinsei,Resona, Fukuoka, Nishi-Nippoin City	4,500	Variable	0.57000%	February 28, 2023	February 29, 2024
Term Loan 23	SMBC, Mizuho, SBI Shinsei, Resona, Aozora	7,000	Fixed	1.02900%	August 25, 2023	August 25, 2026
	Total Borrowings	32,470	_	Average 0.77%	Average Remainir	ng Loan Term 1.1 years

(as of August 25, 2023)

#### **Lender Composition**



Fixed vs. Floating



<sup>\*</sup> Includes interest fixed via swaps

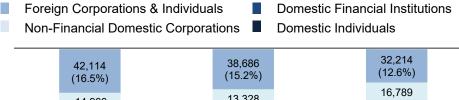


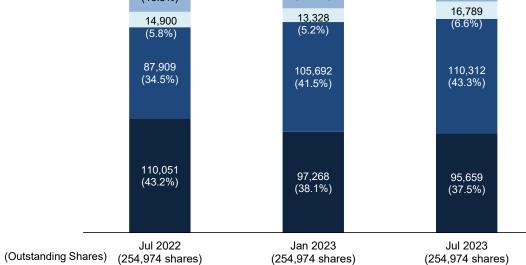
### **Shareholder Composition**

#### Major Shareholders (as of July 31, 2023)

	Name	No. Of Shares	Share
1	The Master Trust Bank of Japan, Trust Account	47,862	18.8%
2	Custody Bank of Japan, Ltd., Trust Account	36,092	14.2%
3	Nomura Trust & Banking Co., Ltd., Investment Trust Account	15,057	5.9%
4	Ichigo Trust Pte. Ltd.	10,908	4.3%
5	Ichigo Inc. (Sponsor)	9,653	3.8%
6	Morgan Stanley MUFG Securities Co., Ltd.	4,290	1.7%
7	NOMURA PB NOMINEES LIMITED OMNIBUS-MARGIN (CASHPB)	4,002	1.6%
8	MSCO CUSTOMER SECURITIES	3,689	1.4%
9	Individual Shareholder	3,151	1.2%
10	GOLDMAN SACHS INTERNATIONAL	1,946	0.8%
	Total	136,650	53.6%

#### By Number of Shares Held





#### By Number of Shareholders

		Jul 31, 2022	Jan 31, 2023	Jul 31, 20	)23
		Shareholders	Shareholders	Shareholders	Share
Domestic Individuals		15,075	13,932	14,104	97.6%
Do	omestic Financial Institutions	34	28	32	0.2%
	City banks, trust banks	4	3	4	-
	Regional banks	_	_	_	_
	Other (including securities companies)	30	25	28	0.2%
No	on-Financial Domestic Corporations	212	185	187	1.3%
Fo	oreign Corporations & Individuals	146	146	132	0.9%
	Total	15,467	14,291	14,455	100%



## Appendix: Sponsor, Shareholder Alignment



### **Environmental Certifications**

# Environmental Certifications Minimizing Environmental Impact of Ichigo Hotel-Owned Assets

- The OneFive Tokyo Shibuya (BELS 4 Stars)
- Joined GRESB Real Estate Assessment in 2021
  - ✓ Awarded 2 Stars in GRESB rating
  - ✓ Won Green Star designation for 2 consecutive years
- Energy efficiency assessments conducted at 1 hotel









### Increasing Stability Via Contract Renewals & Rebranding

Timing	Hotel Name	Lease Terms	Changes	
Jun 2020	Smile Hotel Tokyo Asagaya	Variable+Fixed Rent	Lease Renewal	Increased fixed rent     Revised variable rent
Oct 2020	The OneFive Okayama (formerly Comfort Hotel Okayama)	Fixed → Variable+Fixed Rent	Rebranding	Operator change to OneFive Hotels     Increased fixed rent & added variable rent
Oct 2020	The OneFive Fukuoka Tenjin (formerly Valie Hotel Tenjin)	Variable+Fixed Rent	Rebranding	Operator change to OneFive Hotels     Revised variable rent
Feb 2021	Capsule Plus Yokohama (formerly Grandpark-Inn Yokohama)	Fixed <del>→</del> Variable Rent	Rebranding	Added GOP-linked variable rent
Aug 2021	Hotel Wing International Nagoya	Variable+Fixed Rent	Lease Renewal	Decreased fixed rent     Revised variable rent
Sep 2021	The OneFive Osaka Sakaisuji (formerly Chisun Inn Osaka Hommachi)	Variable+Fixed Rent	Rebranding	Operator change to OneFive Hotels     Revised variable rent
Feb 2022	The OneFive Garden Kurashiki (formerly Court Hotel Kurashiki)	Variable+Fixed Rent	Rebranding	Operator change to OneFive Hotels
Dec 2022	Smile Hotel Nagano (formerly Comfort Hotel Nagano)	Fixed → Variable+Fixed Rent	Rebranding	Added variable rent



### **Hotel Map**



Washington Hotel

Plaza Shimonoseki

Eki Nishi

25 Hotels

JPY 54.7B



Hotel Wing International

Kobe Shin Nagata Ekimae

∖► Hiroshima F-3 F-5 (July 2023 rent-basis)

► Kobe E-4

► Okayama F-1

► Nagoya D-2

► Kyoto E-1

Matsuyama

Kumamoto

G-3

► Osaka E-3 E-5

► Kurashiki F-4

G-1

► Shimonoseki F-6

► Fukuoka

Valie Hotel

Hiroshima

The OneFive

Garden

Kurashiki

Nest Hotel Osaka

Shinsaibashi

►Útsunomiya B-3

► Tokyo C-1 C-3 C-4

Yokohama B-1

→ Hamamatsu D-1

► Aichi D-3

▶ Suzuka D-4

### Ichigo Hotel's Sponsor: Ichigo (2337)

### Core Businesses: Asset Management, Sustainable Real Estate, Clean Energy

- Manages Ichigo Hotel (3463), Ichigo Office (8975), and Ichigo Green (9282)
- Sustainable Real Estate business adds value to existing buildings by drawing upon its real estate technologies and expertise
- Deeply committed to CSR and Sustainability

long-term relationships to support the success of our clients, shareholders, and all stakeholders.





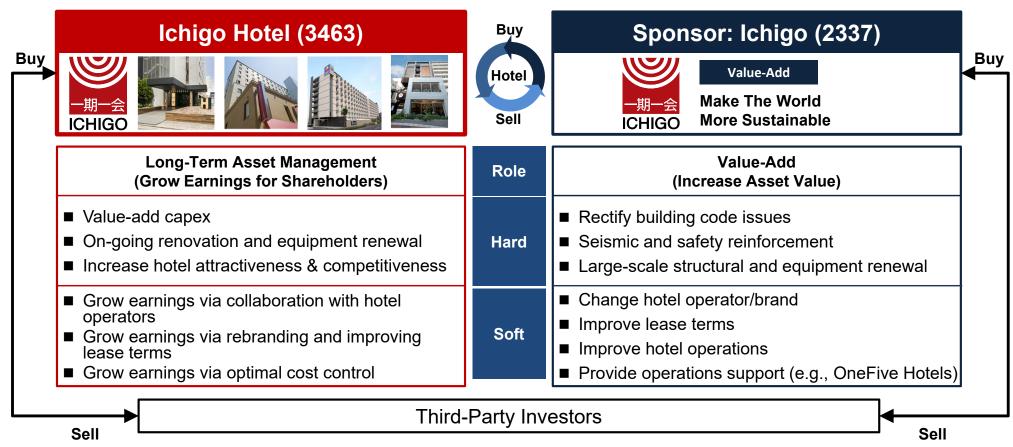
Hiromi Miyake (Weightlifting)





### Synergies Between Ichigo Hotel and Sponsor

- Strengthen acquisitions through leveraging Ichigo's sourcing network
- Increase asset value through Ichigo's real estate value-add capabilities
- Drive higher returns for Ichigo Hotel shareholders





### Acquisitions Leveraging Sponsor Support (OneFive Hotels)

- Ichigo-Owned OneFive Hotels Operates 14 Hotels With Focus on the Hakata (Fukuoka) Area
  - ✓ Company name changed to OneFive Hotels on May 31, 2023
- OneFive Hotels Deploys PROPERA, an Al-Based Revenue Management System Developed by Ichigo, to Maximize Earnings and Increase Guest Satisfaction

Name	OneFive Hotels Inc.		
Address	3-13-1 Haruyoshi, Chuo-ku, Fukuoka		
Representatives	Minoru Ishihara, Representative Director & Chairman Takanobu Kitazaki, Representative Director & President		
Paid-In Capital	JPY 100 million (Ichigo's 100% consolidated subsidiary)		
Establishment Date	March 2019		
Main Businesses	<ul> <li>Development, operation, lease, and management of retail buildings, hotels, and restaurants</li> <li>Leasing and management of real estate</li> <li>Design and construction of buildings and interior designs</li> <li>Consulting services related to retail buildings, retail facilities, and restaurants</li> <li>Other businesses relating to the above businesses</li> </ul>		
About PROPERA	<ul> <li>Al-based revenue management system developed by Ichigo</li> <li>Increasing guest satisfaction and maximizing earnings</li> <li>Started third-party sales</li> </ul>		

## Hotels Operated by Hakata Hotels Hokkaido Kansai **Kanto** Tokyo Shibuya Kyoto Shijo Chugoku Kvushu HOTEL PLAZA HOTEL

### Ichigo Hotel Overview

### Ichigo Hotel

Name	Ichigo Hotel REIT Investment Corporation
Securities Code	3463
Address	1-1-1 Uchisaiwaicho, Chiyoda-ku, Tokyo
<b>Executive Director</b>	Eriko Ishii
Fiscal Periods	January (August 1 - January 31) and July (February 1 - July 31)

### **Asset Management Company**

Name	Ichigo Investment Advisors Co., Ltd.
President	Hiroshi Iwai
Registration & Membership	Financial Instruments Dealer License (Investment Management Services, Investment Advisory & Agency Services, and Type II Financial Instruments Services) Minister of Finance, Kanto Financial Bureau #318



### Disclaimer

These materials are for informational purposes only, and do not constitute or form a part of, and should not be construed as, an offer to sell or buy securities of Ichigo Hotel REIT Investment Corporation (Ichigo Hotel).

These materials may contain forward-looking statements regarding the intent, belief or current expectations of Ichigo Hotel with respect to financial condition and future results. These statements are based on certain assumptions founded on currently available information. Accordingly, such statements are subject to risks and uncertainties, and there is no assurance as to actual financial conditions or future results. Actual results may vary from those indicated in the forward-looking statements.

In creating these materials, Ichigo Hotel and Ichigo Investment Advisors Co., Ltd. (IIA) have sought to provide accurate information. However, there can be no assurance given as to the accuracy, certainty, validity or fairness of any such information. The content of these materials is also subject to revision or retraction without prior notice.

This document is a translation. If there is any discrepancy between the Japanese version and the English translation, the Japanese version shall prevail.



# Make The World More Sustainable

#### Contact:

### Ichigo Hotel IR Desk (3463)

TEL: +81-3-3502-4892

E-mail: ir\_hotel@ichigo.gr.jp

www.ichigo-hotel.co.jp/en





Ichigo is Japan's first zero-carbon listed real estate company. We are taking responsibility for our environmental footprint by offsetting our carbon emissions and investing in low-carbon technologies such as solar energy.